•

UNFINISHED BASEMENT

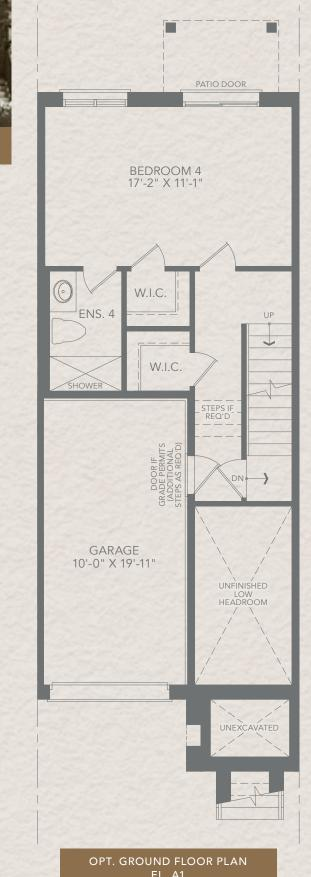
BASEMENT PLAN EL. A1

•

Hillmont Series H-1 Interior

32

1,956 SQ. FT.






All dimensions are approximate. Information subject to change without notice. The square footage is calculated from the outside dimension of the building on the first and second floor and includes the finished area of the basement if applicable. Garages, attics and unfinished area in the basement are not included in calculations. Basement columns, water heater and furnace are not shown and will be placed based on builder's requirements. Number of steps and railings provided may vary due to grade. Windows vary as per elevation. Actual useable floor space may vary from the stated floor area. Renderings are artist's concept. E.&.O.E. October 2023





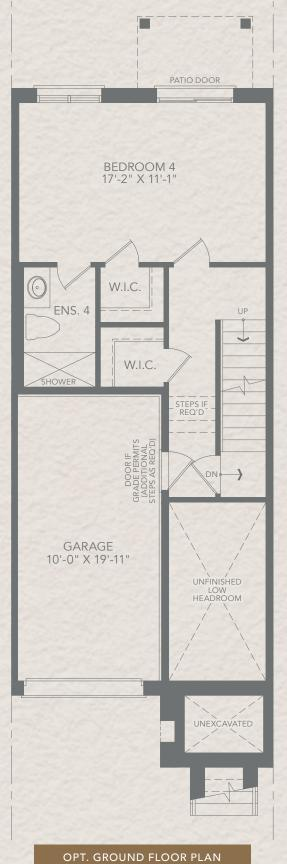
EL. A2



### Hillmont Series H-1 Interior

34

1,949 SQ. FT.





All dimensions are approximate. Information subject to change without notice. The square footage is calculated from the outside dimension of the building on the first and second floor and includes the finished area of the basement if applicable. Garages, attics and unfinished area in the basement are not included in calculations. Basement columns, water heater and furnace are not shown and will be placed based on builder's requirements. Number of steps and railings provided may vary due to grade. Windows vary as per elevation. Actual useable floor space may vary from the stated floor area. Renderings are artist's concept. E.&.O.E. October 2023





UNFINISHED BASEMENT

BASEMENT PLAN EL. A3

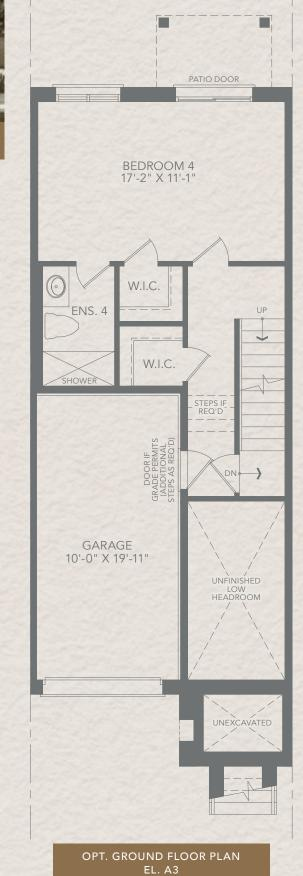
•

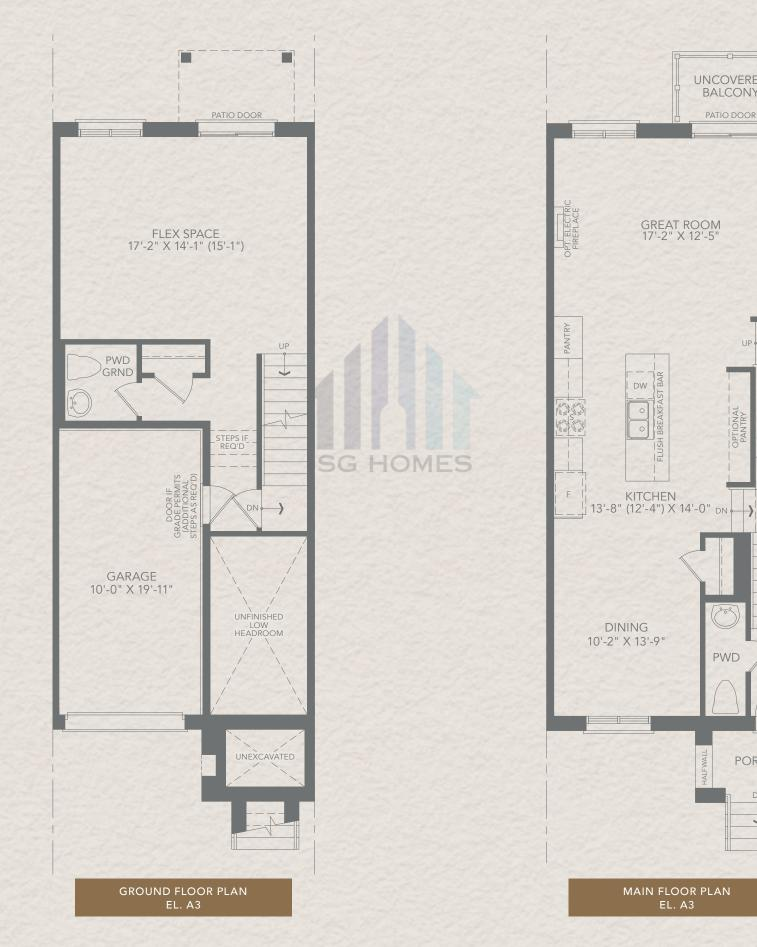
## Hillmont Series

36

#### H-1 Interior

1,956 SQ. FT.





All dimensions are approximate. Information subject to change without notice. The square footage is calculated from the outside dimension of the building on the first and second floor and includes the finished area of the basement if applicable. Garages, attics and unfinished area in the basement are not included in calculations. Basement columns, water heater and furnace are not shown and will be placed based on builder's requirements. Number of steps and railings provided may vary due to grade. Windows vary as per elevation. Actual useable floor space may vary from the stated floor area. Renderings are artist's concept. E.&.O.E. October 2023





UNFINISHEE BASEMENT

BASEMENT PLAN EL. A4

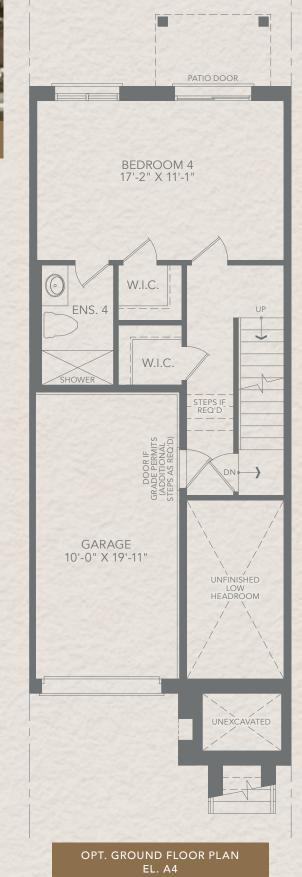
•

Hillmont Series

38

#### H-1 Interior

1,949 SQ. FT.





All dimensions are approximate. Information subject to change without notice. The square footage is calculated from the outside dimension of the building on the first and second floor and includes the finished area of the basement if applicable. Garages, attics and unfinished area in the basement are not included in calculations. Basement columns, water heater and furnace are not shown and will be placed based on builder's requirements. Number of steps and railings provided may vary due to grade. Windows vary as per elevation. Actual useable floor space may vary from the stated floor area. Renderings are artist's concept. E.&.O.E. October 2023



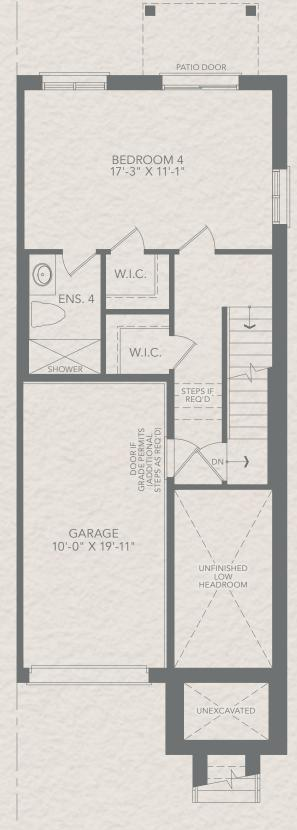


BASEMENT PLAN EL. A1

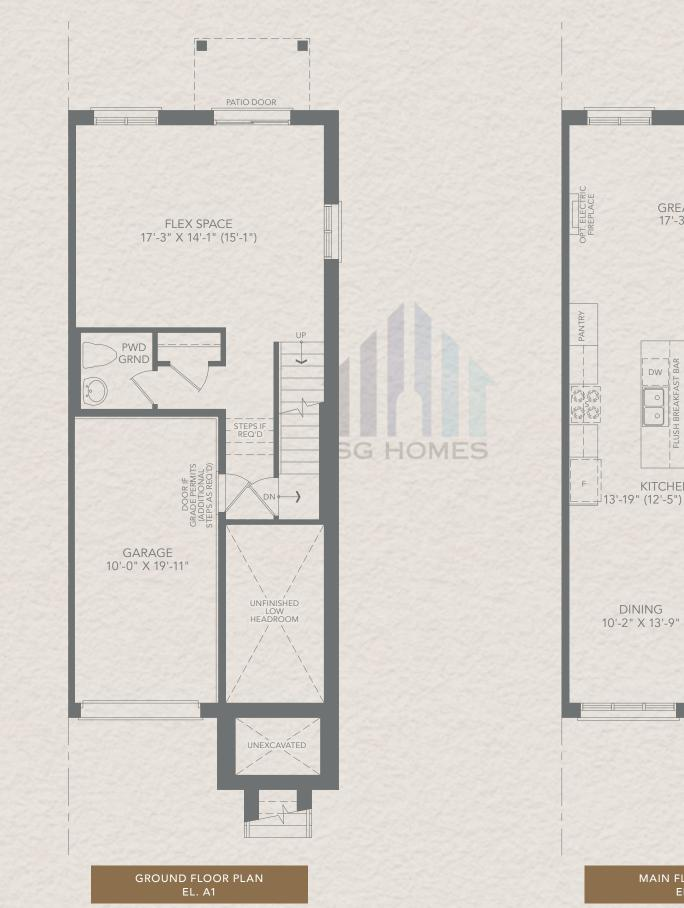
•

Hillmont Series H-2 End 2,013 SQ. FT.

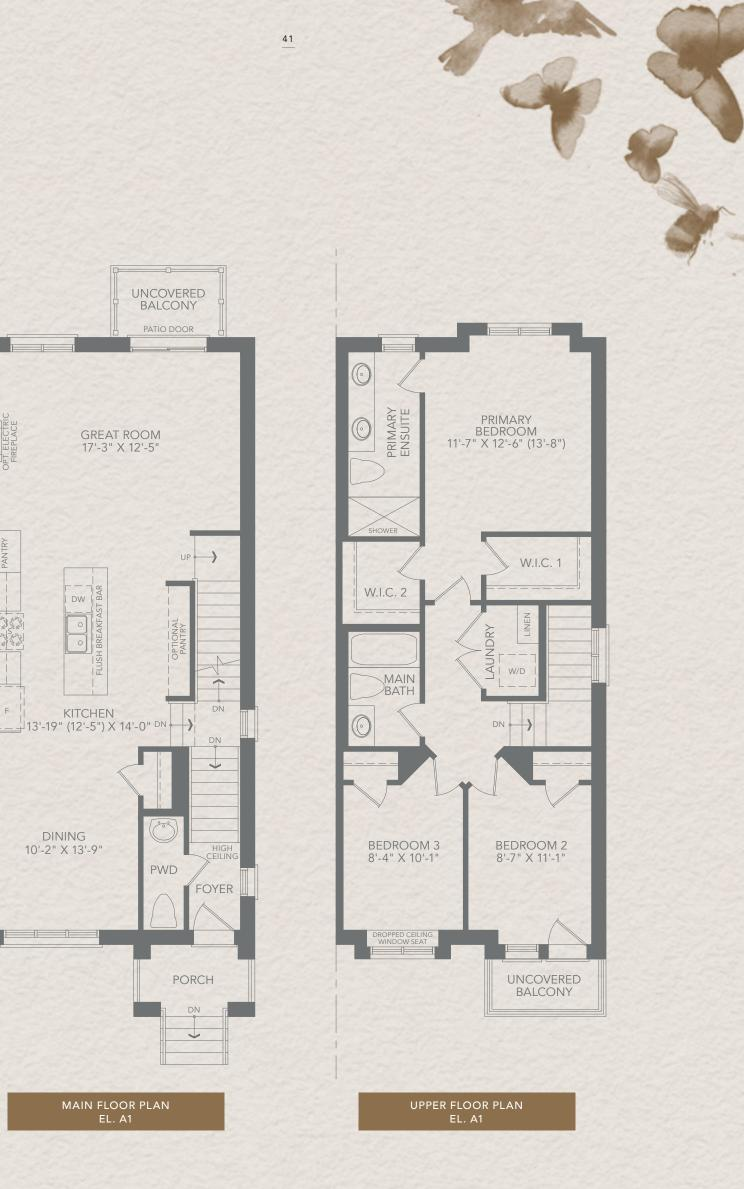
40



OPT. GROUND FLOOR PLAN



All dimensions are approximate. Information subject to change without notice. The square footage is calculated from the outside dimension of the building on the first and second floor and includes the finished area of the basement if applicable. Garages, attics and unfinished area in the basement are not included in calculations. Basement columns, water heater and furnace are not shown and will be placed based on builder's requirements. Number of steps and railings provided may vary due to grade. Windows vary as per elevation. Actual useable floor space may vary from the stated floor area. Renderings are artist's concept. E.&.O.E. October 2023



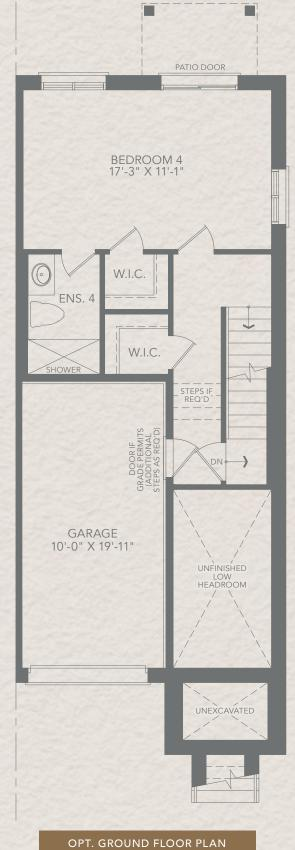


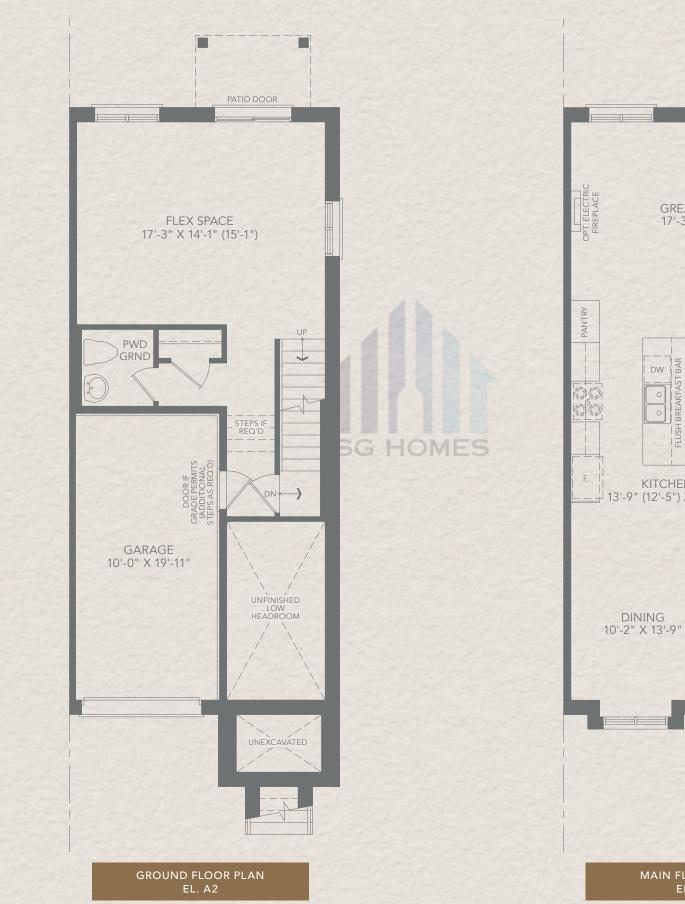
BASEMENT PLAN EL. A2

•

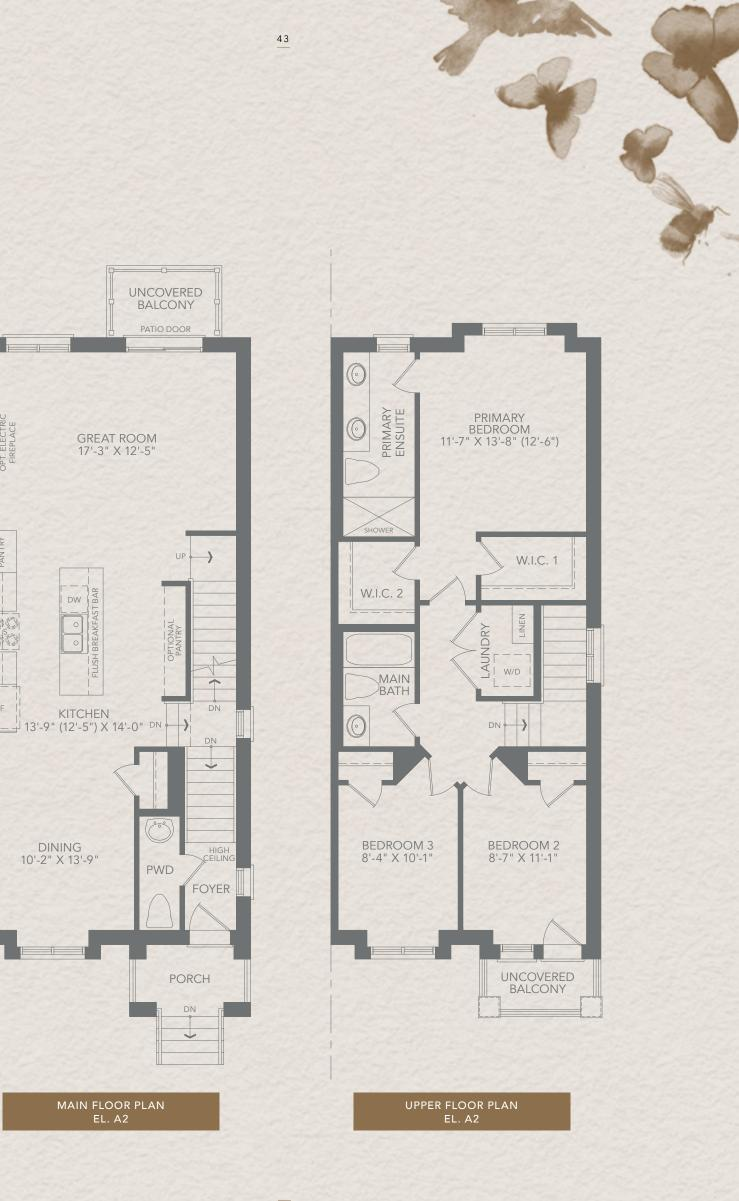
Hillmont Series H-2 End 2,019 SQ. FT.

42





All dimensions are approximate. Information subject to change without notice. The square footage is calculated from the outside dimension of the building on the first and second floor and includes the finished area of the basement if applicable. Garages, attics and unfinished area in the basement are not included in calculations. Basement columns, water heater and furnace are not shown and will be placed based on builder's requirements. Number of steps and railings provided may vary due to grade. Windows vary as per elevation. Actual useable floor space may vary from the stated floor area. Renderings are artist's concept. E.&.O.E. October 2023



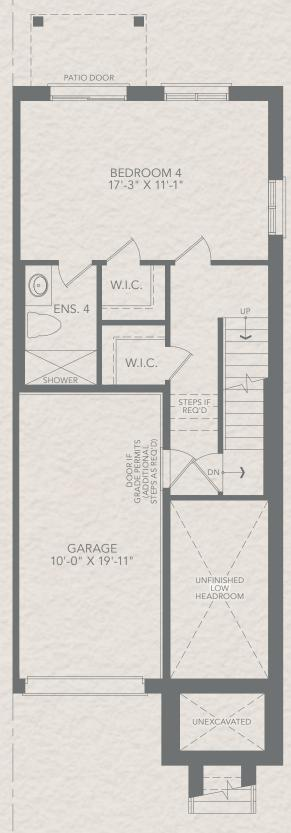


. .

BASEMENT PLAN EL. A2 MOD

Hillmont Series H-2 End MOD 2,019 SQ. FT.

44



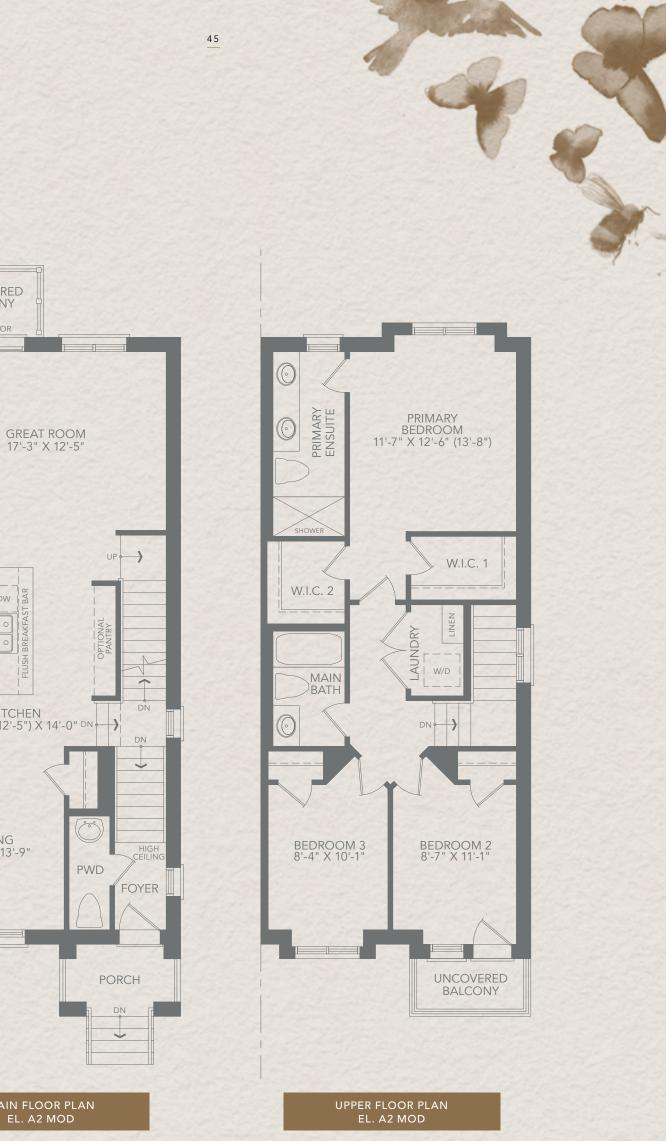
OPT. GROUND FLOOR PLAN EL. A2 MOD



All dimensions are approximate. Information subject to change without notice. The square footage is calculated from the outside dimension of the building on the first and second floor and includes the finished area of the basement if applicable. Garages, attics and unfinished area in the basement are not included in calculations. Basement columns, water heater and furnace are not shown and will be placed based on builder's requirements. Number of steps and railings provided may vary due to grade. Windows vary as per elevation. Actual useable floor space may vary from the stated floor area. Renderings are artist's concept. E.&.O.E. October 2023


F ↓ KITCHEN 13'-19" (12'-5") X 14'-0" ₪ DINING 10'-2" X 13'-9" MAIN FLOOR PLAN

DW





EL. A1

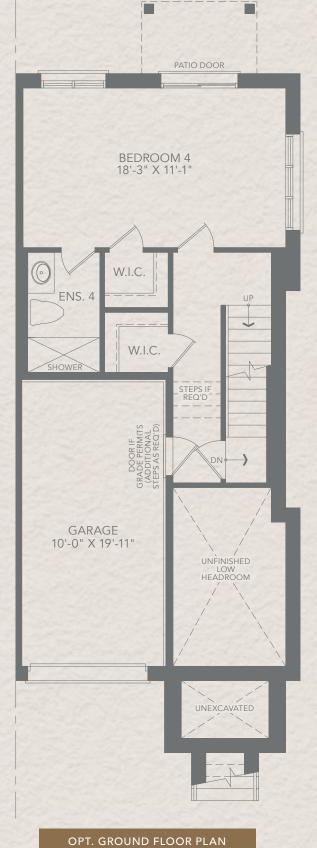


# Hillmont Series

46

#### H-2 Corner

2,096 SQ. FT.





All dimensions are approximate. Information subject to change without notice. The square footage is calculated from the outside dimension of the building on the first and second floor and includes the finished area of the basement if applicable. Garages, attics and unfinished area in the basement are not included in calculations. Basement columns, water heater and furnace are not shown and will be placed based on builder's requirements. Number of steps and railings provided may vary due to grade. Windows vary as per elevation. Actual useable floor space may vary from the stated floor area. Renderings are artist's concept. E.&.O.E. October 2023

